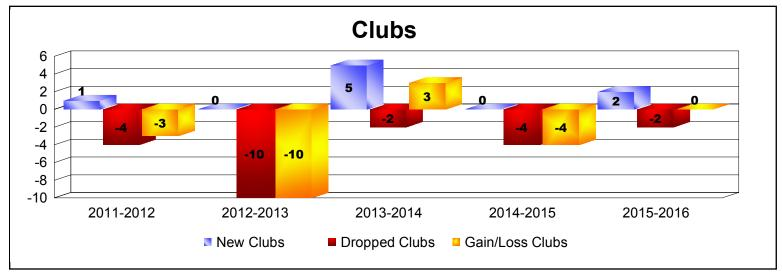
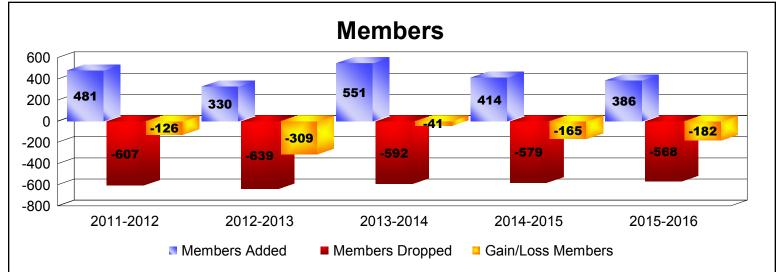
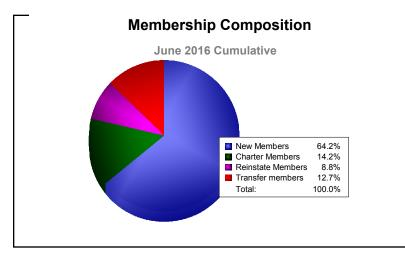
District 108 YA

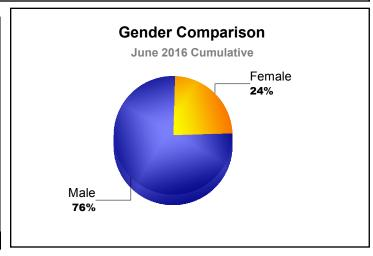
As of June 2016 Cumulative

Year	New Clubs	Dropped Clubs	Gain/ Loss Clubs	New Members	Charter Members	Reinstate Members	Transfer Members	Total Member Added	Total Members Dropped	Gain/ Loss Members
2011-2012	1	-4	-3	343	23	46	69	481	-607	-126
2012-2013	0	-10	-10	289	0	19	22	330	-639	-309
2013-2014	5	-2	3	337	159	36	19	551	-592	-41
2014-2015	0	-4	-4	356	1	49	8	414	-579	-165
2015-2016	2	-2	0	248	55	34	49	386	-568	-182
Average	2	-4	-3	315	48	37	33	432	-597	-165









MBR0065 Page 1 of 1 9/15/2016 10:42:39AM